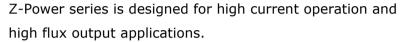
SEOUL SEMICONDUCTOR

Z-POWER LED Series

Technical Datasheet for W20191, W20192



Z-Power LED's thermal management perform exceeds other power LED solutions.

It incorporates state of the art SMD design and Thermal emission material.

Z Power LED is ideal light sources for general illumination applications, custom designed solutions, automotive large LCD backlights





Features

- Super high Flux output and high Luminance
- Designed for high current operation
- · Low thermal resistance
- SMT solderbility
- Lead Free product
- RoHS compliant

Application

- · Mobile phone flash
- Automotive interior / exterior lighting
- Automotive signal lighting
- Automotive forward lighting
- General Torch
- · Architectural lighting
- LCD TV / Monitor Backlight
- Projector light source
- Traffic signals
- Task lighting
- Decorative / Pathway lighting
- Remote / Solar powered lighting
- Household appliances





Full Code of Z-Power LED Series

Full code form : $X_1 X_2 X_3 X_4 X_5 X_6 - X_7 X_8 - X_9 X_{10} X_{11} X_{12} X_{13}$

1. Part Number

- X₁: Color
- X₂: Z-Power LED series number
- X₃: LENS type
- X₄: Chip quantity (or Power Dissipation)
- X₅: Package outline size
- X₆: Type of PCB

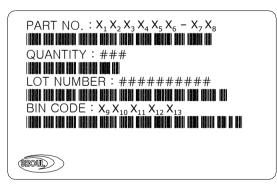
2. Internal Number

- X₇
- X₈

3. Code Labeling

- X₉: Luminous flux (or Radiant flux for royal blue)
- $X_{10} X_{11} X_{12}$: Dominant wavelength (or x,y coordinates rank code)
- X₁₃: Forward voltage

4. Sticker Diagram on Reel & Aluminum Vinyl Bag

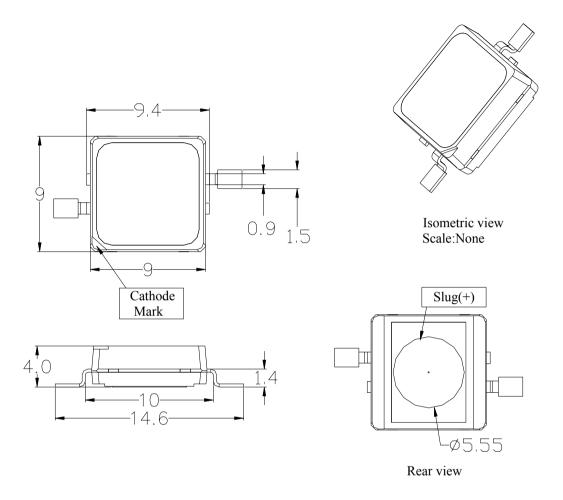


For more information about binning and labeling, refer to the Application Note -1





Outline Dimensions



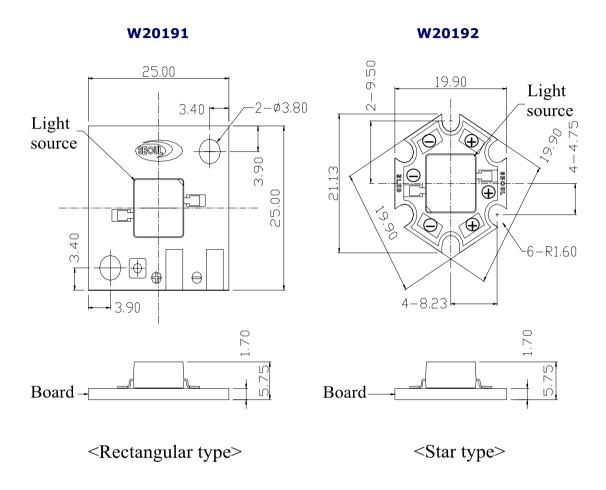
Notes:

- 1. All dimensions are in millimeters. (tolerance : ± 0.2)
- 2. Scale: none
- 3. Slug of package is connected to anode.



^{*}The appearance and specifications of the product may be changed for improvement without notice.

Metal PCB Type Outline Dimensions



Notes:

- 1. All dimensions are in millimeters. (tolerance : ± 0.2)
- 2. Scale: none



^{*}The appearance and specifications of the product may be changed for improvement without notice.

Characteristics for Dome type Z-Power LED

1-1 Electro-Optical characteristics at I_F=500mA, T_A=25°C

Parameter	Symbol	Value			Unit
		Min	Тур	Max	Unit
Luminous Flux [1]	$\Phi_{V}^{[2]}$	60	75	-	lm
Correlated Color Temperature [3]	CCT	-	6500	-	K
CRI	R_a	65	70	-	-
Forward Voltage ^[4]	V_{F}	3.5	3.9	4.5	V
View Angle	2⊝ 1/2		130		deg.
Thermal resistance [5]	R⊖ _{J-B}		8		°C /W

1-2 Absolute Maximum Ratings

Parameter	Symbol	Value	Unit
Forward Current	${ m I}_{\sf F}$	0.7	А
Power Dissipation	P_{D}	2.5	W
Junction Temperature	T _j	125	٥C
Operating Temperature	T_{opr}	-30 ~ +85	oC
Storage Temperature	T _{stg}	-40 ~ +120	oC
ESD Sensitivity [6]	-	±20,000V HBM	-

*Notes:

- [1] SSC maintains a tolerance of $\pm 10\%$ on flux and power measurements.
- [2] Φ_V is the total luminous flux output as measured with an integrated sphere.
- [3] Correlated Color Temperature is derived from the CIE 1931 Chromaticity diagram. CCT $\pm 5\%$ tester tolerance
- [4] A tolerance of $\pm 0.06V$ on forward voltage measurements
- [5] $R\Theta_{J-B}$ is measured with a SSC metal core pcb.(25 °C \leq T $_{J} \leq$ 110 °C) Break voltage of Metal PCB is 6.5kVAC
- [6] It is included the zener chip to protect the product from ESD.

* Caution

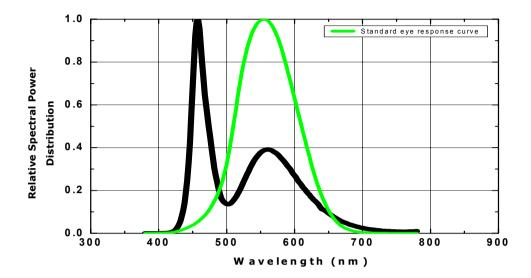
1. Please do not drive at rated current more than 5 sec. without proper heat sink





Color spectrum, T_A=25°C

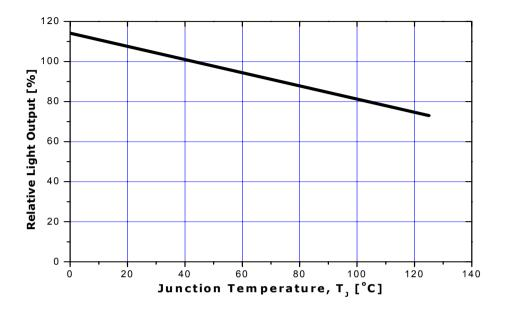
1. Pure White





Light Output Characteristics

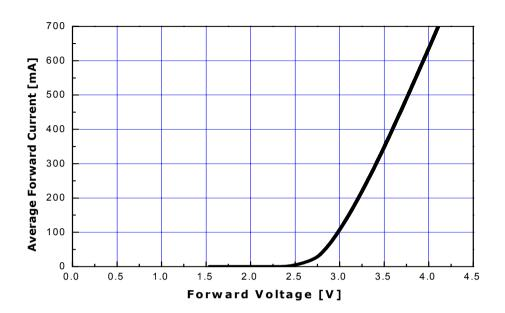
1. Relative Light Output vs. Junction Temperature at $I_F=500$ mA, $T_A=25$ °C



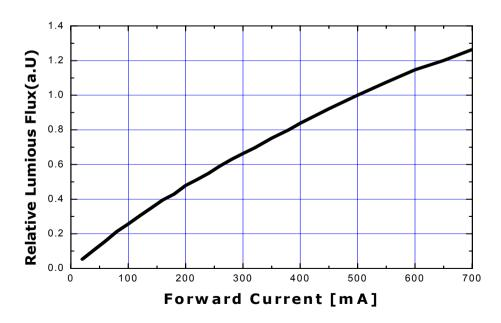


Forward Current Characteristics

1. Forward Voltage vs. Forward Current, $T_A = 25 \,^{\circ}$



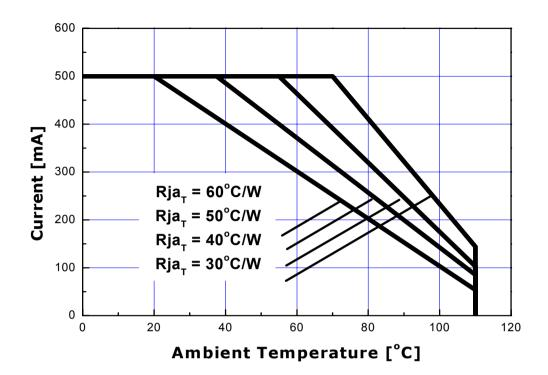
2. Forward Current vs. Normalized Relative Luminous Flux, $T_A = 25 \,^{\circ}\!\!\! \text{C}$





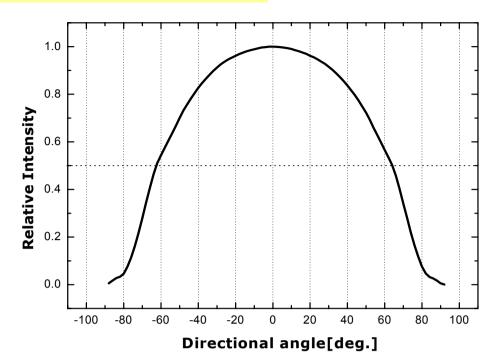


Ambient Temperature vs Allowable Forward Current

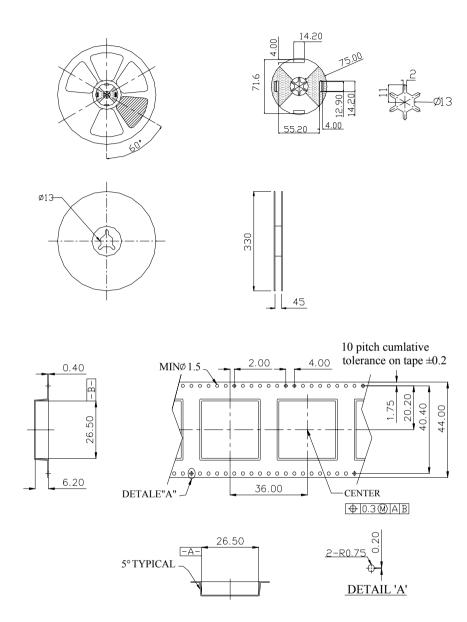




Typical Dome Type Radiation pattern



Rectangular PCB Type Reel Packaging

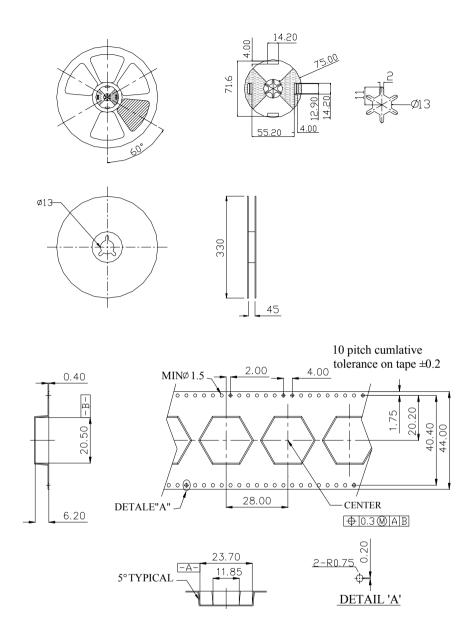


Note:

- 1. The number of loaded products in the reel is 100ea
- 2. All dimensions are in millimeters
- 3. Scale none
- *The appearance and specifications of the product may be changed for improvement without notice.



Star PCB Type Reel Packaging



Note:

- 1. The number of loaded products in the reel is 100ea
- 2. All dimensions are in millimeters
- 3. Scale none
- *The appearance and specifications of the product may be changed for improvement without notice.



Packaging Structure

Aluminum Vinyl Bag PART NO. : ######-## Ministra de la composicione della composicione della composicione della composicione della composicione dell TOTAL TOTAL TO THE HEAVEN WHICH COLD COLUMN TAKEN WITH COLD CO. 1921 HA WA 124 TANNA BARKA SANA WAXA 2021 BAD 1831 AND 1831 AN SEOUL SEMICONDUCTOR CO., LTD Outer Box SIZE(mm) TYPE (b) $\langle a \rangle$ (C) 350 340 200 $\langle C \rangle$ Z POWER LED PART NO.: ######-## ORDER CODE : ###### Z POWER LED : ###### DATE : ###### $\langle \hat{a} \rangle$ SEOUL SEMICONDUCTOR CO.,LTD

Note:

- 1. 5 reels are loaded in box
- 2. Scale none
- 3. For more information about binning and labeling, refer to the Application Note 1





Precaution for use

- Storage
 - Avoid the absorption of moisture, we recommended to store Z Power LEDs in a dry box (or desiccator) with a desiccant . Otherwise, store them in the following environment: Temperature : $5\% \sim 30\%$ Humidity : 50% max.
- Precaution after opening packaging

However LED is correspond SMD, when LED be soldered dip, interfacial separation may affect the light transmission efficiency, causing the light intensity to drop. Attention in followed.

- a. Soldering should be done right after opening the package(within 24Hrs).
- b. Keeping of a fraction
 - Sealing
 - Temperature : 5 ~ 40°C Humidity : less than 30%
- Any mechanical force or any excess vibration shall not be accepted to apply during cooling process to normal temp. after soldering.
- Avoid quick cooling
- Components should not be mounted on warped direction of PCB.
- Anti radioactive ray design is not considered for the products listed here in.
- Gallium arsenide is used in some of the products listed in this publication. These products are dangerous if they are burned or smashed in the process of disposal. It is also dangerous to drink the liquid or inhale the gas generated by such products when chemically disposed.
- This device should not be used in any type of fluid such as water, oil, organic solvent and etc. When washing is required, IPA(Isopropyl Alcohol) should be used.
- When the LEDs are illuminating, operating current should be decided after considering the package maximum temperature.
- LEDs must be stored to maintain a clean atmosphere. If the LEDs are stored for 3 months or more after being shipped from SSC, a sealed container with a nitrogen atmosphere should be used for storage.
- The appearance and specifications of the product may be modified for improvement without notice.
- Long time exposure of sunlight or occasional UV exposure will cause lens discoloration.
- Slug polarity is anode.



Handling of Silicone resin LEDs

Z-Power LED is encapsulated by silicone resin for the highest flux efficiency. Notes for handling of Silicone resin Z-Power LEDs

- Avoid touching silicone resin parts especially by sharp tools such as Pincette(Tweezers)
- Avoid leaving fingerprints on silicone resin parts.
- Dust sensitivity silicone resin need containers having cover for storage.
- When populating boards in SMT production, there are basically no restrictions regarding the form of the pick and place nozzle, except that mechanical pressure on the surface of the resin must be prevent.
- Please do not recommend to cover the silicone resin of the LEDs with other resin (epoxy, urethane, etc)

